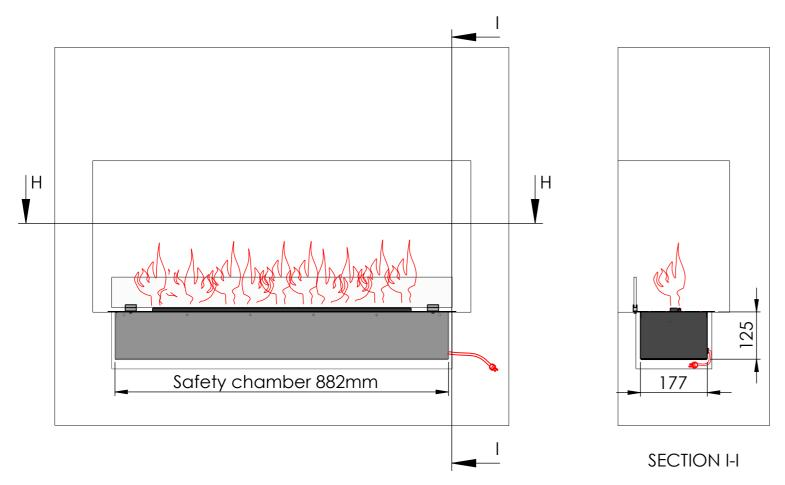
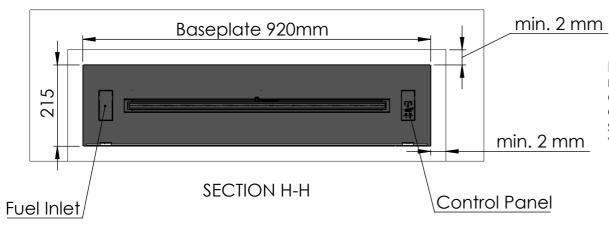
## Denver Basic 920

Flame Tray 700mm

With one 80mm high glass screen

With Remote control, Bluetooth/ App and six flame levels

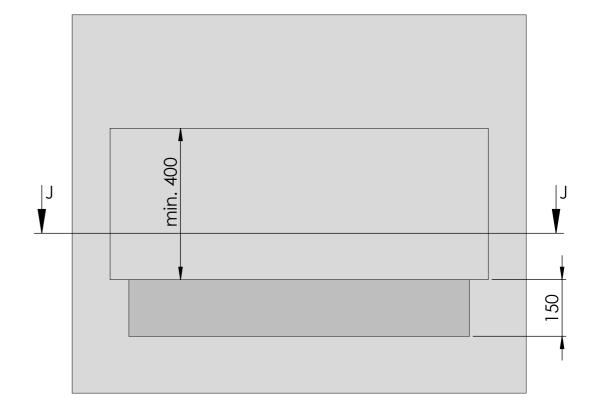


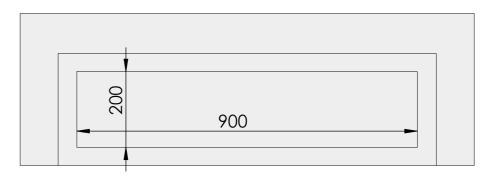


Please Note, if using the minimum required dimensions for the wall cutout, the wall in front of the safety chamber becomes very thin, only 7,5mm.

Mounting if top plate is to rest on top of surrounding surface Note: base plate can get hot! Ensure that the surrounding surface can withstand a temperature of around 50 degrees C.

## Wall cut-out dimensions

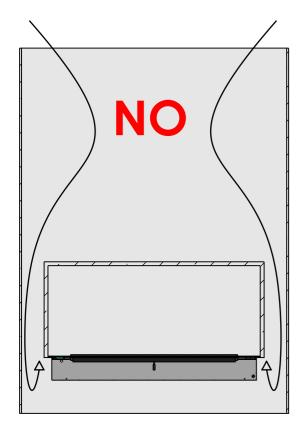




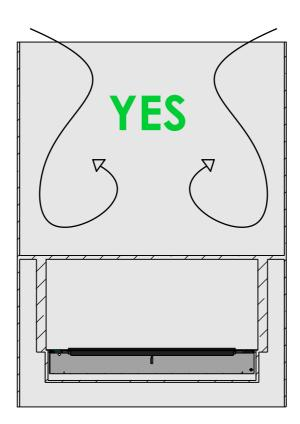
## SECTION J-J

Dimensions are in millimeters	decoflame <sup>a</sup>	DecoFlame ApS Stenholm 14 DK-9400 Nørresundby TLF: +45 96 30 48 00 www.decoflame.com	SCALE: 1:10
			FORMAT: A3
MATERIAL:			SHEET 3 OF 7
WEIGHT: kg	Order Number:		
REVISION:			
Copyright of Decoflame ApS Denmark, whose property this document remains. No part thereof may be disclosed, copied, duplicated or in any other way made use of, except with the approval of Decoflame ApS Decoflame Denmark.	DWG NO.	Denver Basic 9	220

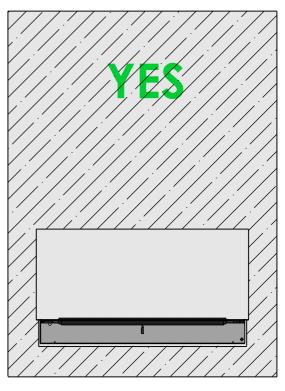
## IMPORTANT INFORMATION Particulars of the wall in which the fireplace shall be installed



DO NOT! install the fireplace in a wall construction which is open above and below the fireplace. The warm air will cause turbulences inside this hollow construction which will have a negative impact on the flames.



DO! install the fireplace in an open-wall construction, which is closed above and below the fireplace. Make sure to create a closed cavity for the section below the base plate of the fire.



DO! install the fireplace in a massive wall (made of bricks, stone or gas beton) using the wall cut-out dimensions mentioned on the previous page.

Dimensions are in millimeters	decoflame <sup>2</sup> One art reasons to begins	DecoFlame ApS Stenholm 14 DK-9400 Nørresundby TLF: +45 96 30 48 00 www.decoflame.com	SCALE: 1:20
			FORMAT: A3
MATERIAL:			SHEET 7 OF 7
weight: kg	Order Number:		
revision:			
Copyright of Decoflame ApS Denmark, whose property this document remains. No part thereof may be disclosed, copied, duplicated or in any other way made use of, except with the approval of Decoflame ApS Decoflame Denmark.	DWG NO.	e the wall reces	S